# Luminaire Protection Device - Type 2 and 3

#### For electronic devices

These protective components are fitted with an LED indicator. Once the end of the component's life has been reached, the green LED goes out and the protective component has to be replaced. If the protective luminaire component overloads, the connected lighting circuit will be interrupted.

This cut-out function makes it easier to detect the end of life of the protective component, facilitates quick replacement by maintenance staff and provides reliable protection for lighting components.

Dimensions (LxWxH): 76x34x27 mm Weight: 100 g, with integrated thermal fuse DEKRA approved acc. to EN 61643-11 AC system: TT-TN-IT Temporary overvoltage

- (TOV)-LV: 443 V AC (5 sec.) / 443 V (120 min.)
- (TOV)-MV/HV: 1200 V AC (200 msec.)

I<sub>sccr</sub>: 4500 A



## SPC 230/10 K/i

Suitable for luminaires of protection class II Screw terminals: 0.75–2.5 mm<sup>2</sup> Degree of protection: IP20

Ref. No.: 142737

### SPC 3/230/10 K/i

Suitable for luminaires of protection class I

Screw terminals: 0.75-2.5 mm<sup>2</sup>

Lead ground terminal: stranded conductors, 2.5 mm²,

silicone insulation, length: 150 mm

Degree of protection: IP20 **Ref. No.: 142738** 

Earthing wire with M4 ring-tongue

Ref. No.: 142742

## SPC 3/230/10 K/i-IP66

4 leads: stranded conductors, 2.5 mm², silicone insulation, length: 150 mm

Degree of protection: IP66

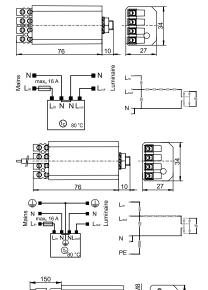
Ref. No.: 142748

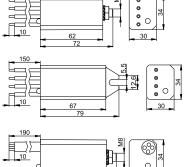
Ref. No.: 142746 casing with fixing lug

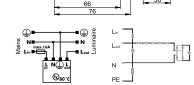
(no KEMA approval) **Ref. No.: 142747** with isolated cable with

outer diameter approx. 12 mm

(no KEMA approval)













7

8

Туре	Ref. No.	Voltage	Max.	Protection level		lpe	Max. impulse	Discharge current*		Safety	Max. permitted	Fixation
		50/60 Hz	load				voltage	(8/20 µs)			casing temp.	
		V ±10 %	current (A)	L-N (V)	L-PE (V)	μA	Uoc (V)	IN (A)	I <sub>max.</sub> (A)	max. A	°C	
SPC 230/10 K/i	142737	100-277	16	< 1500	_	_	10000	5000	10000	16	-35 to 80	M8x10
SPC 3/230/10 K/i	142738	100-277	16	< 1500	< 1800	1	10000	5000	10000	16	-35 to 80	M8x10
SPC 3/230/10 K/i	142742	100-277	16	< 1500	< 1800	1	10000	5000	10000	16	-35 to 80	M8x10
SPC 3/230/10 K/i-IP66	142748	100-277	16	< 1500	< 1800	1	10000	5000	10000	16	-35 to 80	M8×10
SPC 3/230/10 K/i-IP66	142746	100-277	16	< 1500	< 1800	1	10000	5000	10000	16	-35 to 80	lug
SPC 3/230/10 K/i-IP66	142747	100-277	16	< 1500	< 1800	1	10000	5000	10000	16	-35 to 80	M8×10

<sup>\*</sup> Discharge current: at 5000 A min. 15 strikes; at 10,000 A min. 1 strike

