
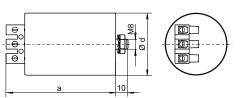
Ignitors and Accessories for Discharge Lamps

Electronic Superimposed Ignitors for HS and **HI Lamps** 250 to 1000 W

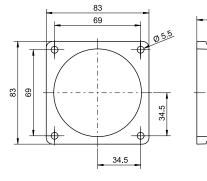
Standard version or with automatic switch-off For high pressure sodium lamps (HS) and metal halide lamps (HI) Phasing of the ignition voltage: 60–90 °el and 240–270 °el Max. permitted casing temperature: 105 °C Screw terminals: 0.75–2.5 mm² (Z 1000 S: 0.75-4 mm²) Fastening: male nipple with pre-assembled washer and nut For luminaires of protection class I and II



Al casing



Z 1000 TOP



Туре	Ref. No.	Voltage AC	Max.	Internal	Inherent	Ignition	Load	Switch-off time	Casing			Weight	
		50–60 Hz	lamp current	loss	heating	voltage	capacity		d (Ø)	a	b	с	
		V	А	\sim	К	kV	pF	sec./Hz	mm	mm	mm	mm	g
Aluminium cas	ing (Al)												
Z 1000 S	140430	220-240	12	< 6	< 35	4–5	20-100	—	50	80	-	—	340
Z 1000 TOP	140607**	220-240	12	< 6	< 35	4–5	20-100	—	-	83	83	68	620
Z 1000 S D20	141584*	220-240	12	< 6	< 35	4-5	20-100	1216/50-60	50	80	_	_	340

With IPP technology
** For flange-mounting with gasket for degree of protection IP55

10

3

5

68