

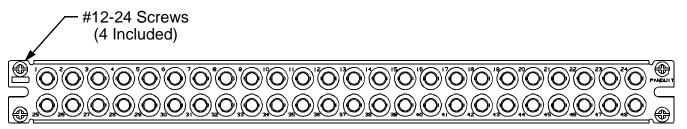
48 PORT 75 OHM BNC PATCH PANEL

PART NUMBER: CP48BNCBL

PN245 INSTALLATION INSTRUCTIONS

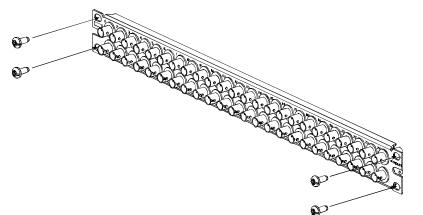
© Panduit Corp. 2001

Printed in U.S.A.

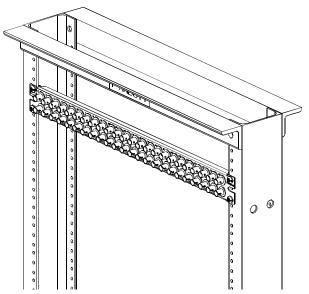


INSTALLATION

1. Align the #12-24 screws (enclosed) with the slots on the patch panel.



2. Align screws with desired holes on rack.



WO	RLDWIDE SUBSIDIARIES AND SALES OFFIC	ES
	NETWORK CONNECTIVITY GROUP	
10500 West 167th Street Orland Park, Illinois 60467	Phone: 866-405-6654 Fax: 708-444-6993	E-mail: info@panduit.com Web site: www.panduit.com/ncg

Page 1 of 1