Legal information

The Schneider Electric brand and any trademarks of Schneider Electric SE and its subsidiaries referred to in this guide are the property of Schneider Electric SE or its subsidiaries. All other brands may be trademarks of their respective owners.

This guide and its content are protected under applicable copyright laws and furnished for informational use only. No part of this guide may be reproduced or transmitted in any form or by any means (electronic, mechanical, photocopying, recording, or otherwise), for any purpose, without the prior written permission of Schneider Electric.

Schneider Electric does not grant any right or license for commercial use of the guide or its content, except for a non-exclusive and personal license to consult it on an "as is" basis. The installation, maintenance and eventual replacement of Schneider Electric products and equipment must only be carried out by a qualified electrician.

As standards, specifications, and designs change from time to time, information contained in this guide may be subject to change without notice.

To the extent permitted by applicable law, no responsibility or liability is assumed by Schneider Electric and its subsidiaries for any errors or omissions in the informational content of this material or consequences arising out of or resulting from the use of the information contained herein.

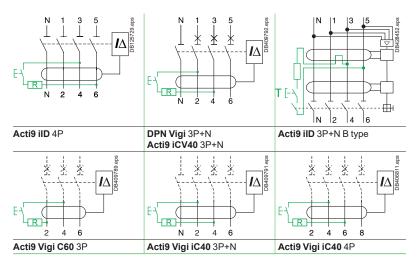
As part of a group of responsible, inclusive companies, we are updating our communications that contain non-inclusive terminology. Until we complete this process, however, our content may still contain standardized industry terms that may be deemed inappropriate by our customers.

Residual current devices are designed to protect against hazardous earth fault current. That is why:

- the electrical installation operation and maintenance standards require these protection devices to be tested at regular intervals - the IEC 61008 and IEC 61009 series of product standards require such devices to be fitted with a test button (marked "T") on the front panel.

The user can therefore check and be certain that the device is working correctly.

The test button allows the user to check if the RCD is able to trip in presence of an earth leakage current. If the device doesn't trip, it must be examined to determine if the device is out of service.



1- Test frequency

Residual current devices must be tested as required by local regulations or guidelines on electrical installation inspection and maintenance. In the absence of any local regulations or guidelines, Schneider Electric recommends that the test is carried out:

For Voltage independent RCDs:

- after initial connection and any subsequent reconnection
- every six months, for devices installed in AF1* environmental conditions (no dust, corrosion, high humidity, etc.)


every month, for devices installed in AF2* to AF4* environmental conditions or highly exposed to voltage surges.

(*) Refer to tables in page 5 for definition of classes of environmental conditions.

For Voltage dependent RCDs:

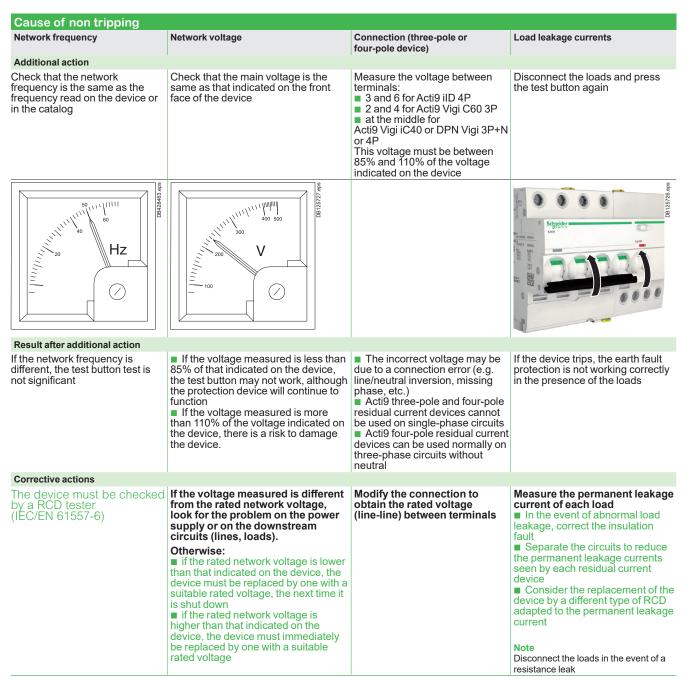
after initial connection and any subsequent reconnection

every month, whatever the environmental conditions or exposition to voltage surges.



3- If the RCD doesn't trip during the test

This event is mainly due to a cause that is external to the residual current device. The table below shows the possible causes, the additional checks and tests to be carried out and the corrective actions to be taken, depending on the results. After a corrective action has been performed, repeat the test.



If the RCD doesn't trip after all the additional actions, it must be tested with an external RCD tester.

Some tertiary and industrial installation maintenance regulations require residual current devices to be checked with a specific device.



4- Checking with a RCD tester

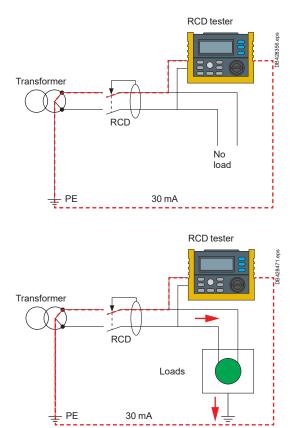
If the RCD doesn't trip after all the additional actions, it must be tested with an external RCD tester. If it is confirmed that it is out of service, it must be replaced immediately.

For the tests performed to be valid, these devices must comply with IEC/EN 61557-6.

- These devices are used to check:
- the operating voltage
- the tripping threshold (according to the sensitivity I∆n) of the residual current device
- the tripping times (I∆n, 2 x I∆n, 5 x I∆n, etc.).

Procedure

- Disconnect the fixed and portable loads (if the residual current device protects the power outlets).
- Connect the test device to the downstream terminals of the residual current device
- or to a downstream power outlet.
- the residual current device (RCD) should trip.



Earth leakage current

In case of TN method of earthing with RCD short-circuit current, Ik calculated by some testers can be wrong if the measurement is done downstream of the RCD, especially if RCD is 30 mA.

Measurement shall be done upstream RCD to obtain correct values of lk. The protection provided by the RCD is independent from the value of Ik.

4

Table 1: classification for external influences in the presence of corrosive or polluting substances and required protective measures (IEC 60364-5-51)

Class as per IEC 60364-5-51	External influence	Characteristics	Applications and examples	Recommendations for equipment characteristics and protective measures	
AF1	Negligible	Negligible quantity or nature of corrosive or polluting agents	-	Normal	
AF2	Atmospheric	Presence of corrosive or polluting atmospheric agents	Installations situated by the sea or near industrial zones producing serious atmospheric pollution, such as chemical works, cement works; this type of pollution arises especially in the production of abrasive, insulating or conductive dusts	According to the nature of the substances (compliance to salt mist test according to NF C 20-702: test Ka)	
AF3	Intermittent or accidental	Intermittent or accidental action of certain common chemicals	Locations where some chemical products are handled in small quantities and where these products may come only accidentally into contact with electrical equipment; such conditions are found in factory laboratories, other laboratories or in locations where hydrocarbons are used	equipment specification Cabinet made of unprotected ferrous materials or natural rubber are unsuitable Plastic cabinets are generally suitable	
AF4	Continuous	Permanent action of corrosive or polluting chemicals	 Chemical works Farms (piggery or dairies) Technical room of swimming pool 	Equipment specifically designed according to the nature of substances. It is necessary to specify the nature of the chemical agent to allow the manufacturer to define the type of protection of the equipment. Protection is provided by special paints, appropriate coatings or surface treatments or by choice of material.	

Example: a technical local of swimming pool must be considered as AF4, because it is subject to the permament presence of corrosive chlorinated derivatives. The materials must be specially studied according to the nature of the agents: reinforced A-SI type of Acti9 offer and cabinet in overpressure.

Table 2: choice of residual current device

Product function	Product range	Class as per IEC 60364-5-51			
		AF1	AF2	AF3	AF4
RCCB	Acti9 iID, Acti9 iID K, Acti9 iID bico, RCCB-ID A-SI 125 A		A-SI	A-SI and sealed cabinet, class IP65 or higher	A-SI and IP65 electrical cabinet + ventillated room with clean outdoor air
	RCCB-ID 125 A, REDs, REDtest		Sealed cabinet, class IP65 or higher	Sealed cabinet, class IP65 or higher	IP65 electrical cabinet + ventillated room with clean outdoor air
RCD Vigi add-on RCBO	Vigi iC40, Vigi iC60, Vigi C120, Vigi NG125 iDPN Vigi, iCV40, DPN Vigi, iSPN Vigi, Acti9 iC60 RCBO		A-SI	A-SI and sealed cabinet, class IP65 or higher	A-SI and IP65 electrical cabinet + ventillated room with clean outdoor air