Product Environmental Profile

Vigi iC60 - Add-on residual current module





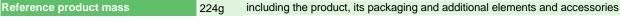


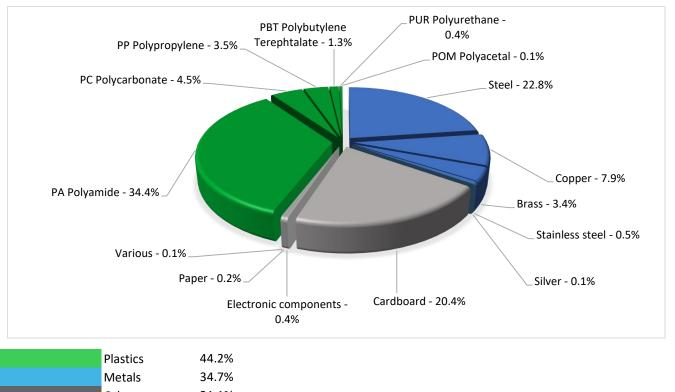


General information

Representative product	Vigi iC60 4P 25A 30mA AC - A9V11425
Description of the product	The main function of the Vigi iC60 product range is to ensure protection of persons against electric shocks.
Functional unit	Turn off all or part of an installation by separating the installation or part of the installation of all electrical energy or earth, for safety reasons with a rated voltage 415V and rated current 25A ensuring isolation characterized by rated voltage 4kV. This function is provided for 20 years.

Constituent materials





21.1% Others

Substance assessment

Products of this range are designed in conformity with the requirements of the RoHS directive (European Directive 2011/65/EU of 8 June 2011) and do not contain, or only contain in the authorised proportions, lead, mercury, cadmium, hexavalent chromium or flame retardants (polybrominated biphenyls - PBB, polybrominated diphenyl ethers - PBDE) as mentioned in the Directive

Details of ROHS and REACH substances information are available on the Schneider-Electric Green Premium website http://www2.schneider-electric.com/sites/corporate/en/products-services/green-premium/green-premium.page

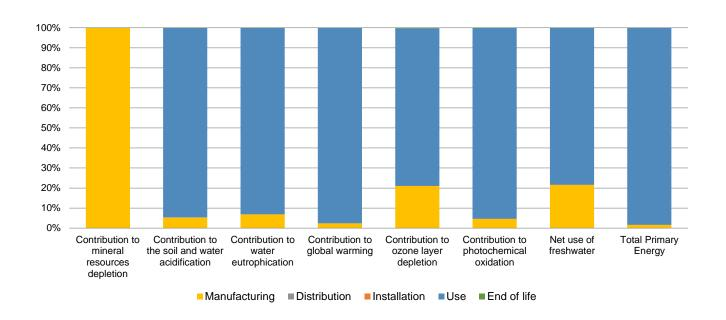


	The Vigi iC60 4P 25A 30mA AC presents the following relevent environmental aspects						
Manufacturing	Manufactured at a production site complying with the regulations						
Distribution	Weight and volume of the packaging optimized, based on the European Union's packaging directive						
Distribution	Packaging weight is 49.3 g, consisting of paper(1.14%),cardboard(96.83%),PU foam(2.03%)						
Installation	Ref A9V11425 does not require any installation operations.						
Use	The product does not require special maintenance operations.						
End of life	End of life optimized to decrease the amount of waste and allow recovery of the product components and materials						
	No special end-of-life treatment required. According to countries' practices this product can enter the usual end-of-life treatment process.						
	Recyclability potential: Based on "ECO'DEEE recyclability and recoverability calculation method" (version V1, 20 Sep. 2008 presented to the French Agency for Environment and Energy Management: ADEME).						

Environmental impacts

Reference life time	20 years						
Product category	Disconnectors - Low voltage						
Installation elements	No special components needed						
Use scenario	Load rate: 50% Use time rate (closed unit): 30% of RLT						
Geographical representativeness	China						
Technological representativeness	The main function of the Vigi iC60 product range is to ensure protection of persons against electric shocks.						
Energy model used	Manufacturing	Installation	Use	End of life			
	Energy model used:	Electricity mix; AC; consumption mix, at consumer; 220V; CN	Electricity mix; AC; consumption mix, at consumer; 220V; CN	Electricity mix; AC; consumption mix, at consumer; 220V; CN			

Compulsory indicators	Vigi iC60 4P 25A 30mA AC - A9V11425						
Impact indicators	Unit	Total	Manufacturing	Distribution	Installation	Use	End of Life
Contribution to mineral resources depletion	kg Sb eq	2.90E-04	2.90E-04	0*	0*	2.46E-07	0*
Contribution to the soil and water acidification	kg SO ₂ eq	6.44E-02	3.37E-03	1.32E-04	1.11E-05	6.08E-02	5.64E-05
Contribution to water eutrophication	kg PO ₄ ³⁻ eq	1.73E-02	1.18E-03	3.04E-05	2.70E-06	1.61E-02	1.62E-05
Contribution to global warming	kg CO ₂ eq	5.76E+01	1.36E+00	2.89E-02	0*	5.61E+01	3.20E-02
Contribution to ozone layer depletion	kg CFC11 eq	5.68E-07	1.20E-07	5.85E-11	0*	4.47E-07	1.29E-09
Contribution to photochemical oxidation	kg C₂H₄ eq	7.55E-03	3.45E-04	9.42E-06	8.29E-07	7.19E-03	5.84E-06
Resources use	Unit	Total	Manufacturing	Distribution	Installation	Use	End of Life
Net use of freshwater	m3	8.00E-02	1.73E-02	0*	0*	6.27E-02	2.63E-05
Total Primary Energy	MJ	9.35E+02	1.56E+01	4.09E-01	0*	9.19E+02	2.72E-01



Optional indicators	Vigi iC60 4P 25A 30mA AC - A9V11425						
Impact indicators	Unit	Total	Manufacturing	Distribution	Installation	Use	End of Life
Contribution to fossil resources depletion	MJ	8.59E+02	9.92E+00	4.06E-01	0*	8.48E+02	2.19E-01
Contribution to air pollution	m³	6.14E+03	3.11E+02	1.23E+00	0*	5.82E+03	1.98E+00
Contribution to water pollution	m³	3.25E+03	4.47E+02	4.75E+00	4.04E-01	2.79E+03	2.44E+00
Resources use	Unit	Total	Manufacturing	Distribution	Installation	Use	End of Life
Use of secondary material	kg	4.85E-02	4.85E-02	0*	0*	0*	0*
Total use of renewable primary energy resources	MJ	4.76E+01	4.93E-01	0*	0*	4.71E+01	0*
Total use of non-renewable primary energy resources	MJ	8.87E+02	1.51E+01	4.08E-01	0*	8.71E+02	2.72E-01
Use of renewable primary energy excluding renewable primary energy used as raw material	MJ	4.75E+01	3.41E-01	0*	0*	4.71E+01	0*
Use of renewable primary energy resources used as raw material	MJ	1.52E-01	1.52E-01	0*	0*	0*	0*
Use of non renewable primary energy excluding non renewable primary energy used as raw material	MJ	8.85E+02	1.25E+01	4.08E-01	0*	8.71E+02	2.72E-01
Use of non renewable primary energy resources used as raw material	MJ	2.67E+00	2.67E+00	0*	0*	0*	0*
Use of non renewable secondary fuels	MJ	0.00E+00	0*	0*	0*	0*	0*
Use of renewable secondary fuels	MJ	0.00E+00	0*	0*	0*	0*	0*
Waste categories	Unit	Total	Manufacturing	Distribution	Installation	Use	End of Life
Hazardous waste disposed	kg	1.14E+01	9.34E+00	0*	0*	1.81E+00	2.90E-01
Non hazardous waste disposed	kg	1.13E+01	1.14E+00	0*	0*	1.02E+01	0*
Radioactive waste disposed	kg	8.38E-04	5.01E-04	7.31E-07	0*	3.35E-04	1.32E-06
Other environmental information	Unit	Total	Manufacturing	Distribution	Installation	Use	End of Life
Materials for recycling	kg	1.53E-01	2.32E-02	0*	4.80E-02	0*	8.14E-02
Components for reuse	kg	0.00E+00	0*	0*	0*	0*	0*
Materials for energy recovery	kg	4.81E-03	0*	0*	0*	0*	4.81E-03
Exported Energy	MJ	1.53E-04	1.43E-05	0*	1.38E-04	0*	0*

^{*} represents less than 0.01% of the total life cycle of the reference flow

Life cycle assessment performed with EIME version EIME v5.8.1, database version 2016-11 in compliance with ISO14044.

The use phase is the life cycle phase which has the greatest impact on the majority of environmental indicators (based on compulsory indicators)

Please note that the values given above are only valid within the context specified and cannot be used directly to draw up the environmental assessment of an installation.

Registration number: SCHN-00488-V01.01-EN Drafting rules PCR-ed3-EN-2015 04 02

 Verifier accreditation N°
 VH33
 Supplemented by
 PSR-0005-ed2-EN-2016 03 29

 Date of issue
 09/2019
 Information and reference
 www.pep-ecopassport.org

documents

Validity period

5 years

Independent verification of the declaration and data, in compliance with ISO 14025 : 2010

Internal External X

The PCR review was conducted by a panel of experts chaired by Philippe Osset (SOLINNEN)

PEP are compliant with XP C08-100-1 :2016

The elements of the present PEP cannot be compared with elements from another program.

Document in compliance with ISO 14025 : 2010 « Environmental labels and declarations. Type III environmental declarations »



Schneider Electric Industries SAS

Country Customer Care Center

http://www.schneider-electric.com/contact

35, rue Joseph Monier

CS 30323

F- 92506 Rueil Malmaison Cedex

RCS Nanterre 954 503 439 Capital social 896 313 776 €

www.schneider-electric.com

Published by Schneider Electric

SCHN-00488-V01.01-EN © 2017 - Schneider Electric – All rights reserved

09/2019