
Product Environmental Profile

SHUTTER CONTROL RELAY SWITCH WITH BLE CONNECTIVITY





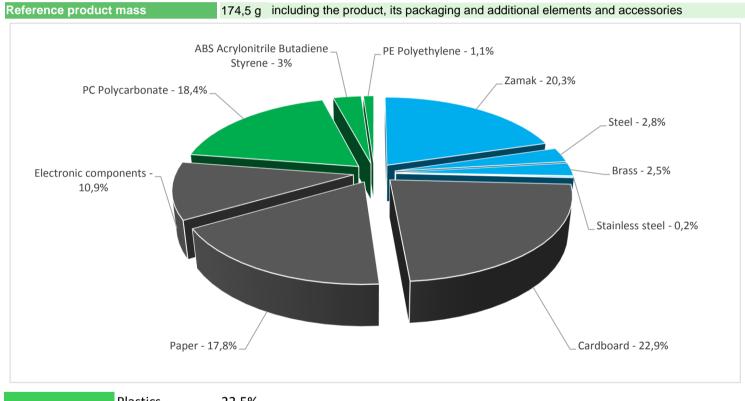




General information

Representative product	SHUTTER CONTROL RELAY SWITCH WITH BLE CONNECTIVITY - NU350818
Description of the product	The main function of product is to control blinds and shutters.
Functional unit	Establish, support and interrupt for 20 years rated currents in normal conditions of circuit characterized by the current 4A, including any conditions specified for overload in operation characterized by the current 10A, for the operating voltage 230V and a current for short-circuit 10A for a specified time.

Constituent materials



	Plastics	22,5%
	Metals	25,8%
	Others	51,6%

Substance assessment

Products of this range are designed in conformity with the requirements of the RoHS directive (European Directive 2011/65/EU of 8 June 2011) and do not contain, or only contain in the authorised proportions, lead, mercury, cadmium, hexavalent chromium or flame retardants (polybrominated biphenyls - PBB, polybrominated diphenyl ethers - PBDE) as mentioned in the Directive

As the products of the range are designed in accordance with the RoHS Directive (European Directive 2002/95/EC of 27 January 2003), they can be incorporated without any restriction in an assembly or an installation subject to this Directive.

Details of ROHS and REACH substances information are available on the Schneider-Electric Green Premium website http://www2.schneider-electric.com/sites/corporate/en/products-services/green-premium/green-premium.page

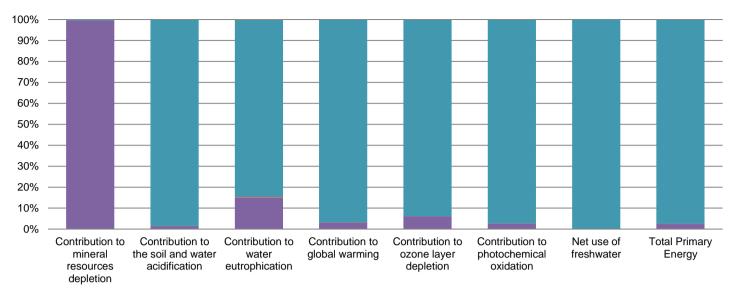
(1) Additional environmental information

The SHUT <u>TER</u>	CONTROL RELAY SWITCH WITH BLE CONNECTIVITY presents the following relevent environmental aspects							
Manufacturing	Manufactured at a Schneider Electric production site ISO14001 certified							
	Weight and volume of the packaging optimized, based on the European Union's packaging directive							
Distribution	Packaging weight is 14,2 g, consisting of paper (42%), cardboard (55%), PE film (3%)							
	Product distribution optimised by setting up local distribution centres							
Installation	Ref NU350818 does not require any installation operations.							
Use	The product does not require special maintenance operations.							
	End of life optimized to decrease the amount of waste and allow recovery of the product components and materials							
	This product contains electronic cards (28,8g) that should be separated from the stream of waste so as to optimize end-of-life treatment.							
End of life	The location of these components and other recommendations are given in the End of Life Instruction document which is available on the Schneider-Electric Green Premium website							
	http://www2.schneider-electric.com/sites/corporate/en/products-services/green-premium/green-premium.page							
	Recyclability potential:59%Based on "ECO'DEEE recyclability and recoverability calculation method" (version V1, 20 Sep. 2008 presented to the French Agency for Environment and Energy Management: ADEME).							

Denvironmental impacts

Reference life time	e time 20 years						
Product category	Switches						
Installation elements	No special components needed						
Use scenario	Load rate: 50% of In Use time rate: 30% of RLT						
Geographical representativeness	France, Russia, Spain						
Technological representativeness	The main function of product is to control blinds and shutters.						
	Manufacturing	Installation	Use	End of life			
Energy model used	Energy model used: Latvia	Electricity grid mix; AC; consumption mix, at consumer; < 1kV; EU-27	Electricity grid mix; AC; consumption mix, at consumer; < 1kV; EU-27	Electricity grid mix; AC; consumption mix, at consumer; < 1kV; EU-27			

Compulsory indicators		SHUTTER C	ONTROL RELAY	switch with	BLE CONNE	CTIVITY - NI	U350818
Impact indicators	Unit	Total	Manufacturing	Distribution	Installation	Use	End of Life
Contribution to mineral resources depletion	kg Sb eq	1,20E-03	1,20E-03	0*	0*	4,68E-06	0*
Contribution to the soil and water acidification	$kg SO_2 eq$	2,25E-01	3,16E-03	1,03E-04	0*	2,21E-01	5,59E-05
Contribution to water eutrophication	kg PO4 ³⁻ eq	1,60E-02	2,42E-03	2,37E-05	3,17E-05	1,35E-02	1,94E-05
Contribution to global warming	kg CO_2 eq	5,59E+01	1,78E+00	2,25E-02	1,65E-02	5,40E+01	4,74E-02
Contribution to ozone layer depletion	kg CFC11 eq	3,67E-06	2,24E-07	0*	0*	3,45E-06	1,90E-09
Contribution to photochemical oxidation	kg C_2H_4 eq	1,26E-02	3,26E-04	7,33E-06	3,94E-06	1,22E-02	5,45E-06
Resources use	Unit	Total	Manufacturing	Distribution	Installation	Use	End of Life
Net use of freshwater	m3	1,95E+02	2,26E-02	0*	0*	1,95E+02	0*
Total Primary Energy	MJ	1,10E+03	2,72E+01	3,18E-01	0*	1,08E+03	2,62E-01



Manufacturing Distribution Installation Use End of life

Optional indicators		SHUTTER C	ONTROL RELAY	SWITCH WITH	BLE CONNE	CTIVITY - N	J350818
Impact indicators	Unit	Total	Manufacturing	Distribution	Installation	Use	End of Life
Contribution to fossil resources depletion	MJ	6,35E+02	2,23E+01	3,16E-01	0*	6,12E+02	2,41E-01
Contribution to air pollution	m³	2,70E+03	3,85E+02	9,58E-01	0*	2,31E+03	1,88E+00
Contribution to water pollution	m³	2,43E+03	1,91E+02	3,70E+00	8,51E-01	2,23E+03	2,81E+00
Resources use	Unit	Total	Manufacturing	Distribution	Installation	Use	End of Life
Use of secondary material	kg	7,30E-02	7,30E-02	0*	0*	0*	0*
Total use of renewable primary energy resources	MJ	1,40E+02	2,75E+00	0*	0*	1,37E+02	0*
Total use of non-renewable primary energy resources	MJ	9,63E+02	2,44E+01	3,18E-01	0*	9,38E+02	2,62E-01
Use of renewable primary energy excluding renewable primary energy used as raw material	MJ	1,40E+02	2,75E+00	0*	0*	1,37E+02	0*
Use of renewable primary energy resources used as raw material	MJ	0,00E+00	0*	0*	0*	0*	0*
Use of non renewable primary energy excluding non renewable primary energy used as raw material	MJ	9,61E+02	2,27E+01	3,18E-01	0*	9,38E+02	2,62E-01
Use of non renewable primary energy resources used as raw material	MJ	1,76E+00	1,76E+00	0*	0*	0*	0*
Use of non renewable secondary fuels	MJ	0,00E+00	0*	0*	0*	0*	0*
Use of renewable secondary fuels	MJ	0,00E+00	0*	0*	0*	0*	0*
Waste categories	Unit	Total	Manufacturing	Distribution	Installation	Use	End of Life
Hazardous waste disposed	kg	2,87E+00	2,60E+00	0*	0*	2,83E-02	2,46E-01
Non hazardous waste disposed	kg	2,02E+02	8,94E-01	0*	0*	2,01E+02	0*
Radioactive waste disposed	kg	1,34E-01	3,83E-04	0*	0*	1,33E-01	0*
Other environmental information	Unit	Total	Manufacturing	Distribution	Installation	Use	End of Life
Materials for recycling	kg	1,10E-01	1,50E-02	0*	0*	0*	9,47E-02
Components for reuse	kg	0,00E+00	0*	0*	0*	0*	0*
Materials for energy recovery	kg	1,04E-02	2,72E-04	0*	0*	0*	1,01E-02
Exported Energy	MJ	1,83E-02	1,78E-02	0*	5,79E-04	0*	0*

* represents less than 0.01% of the total life cycle of the reference flow

Life cycle assessment performed with EIME version EIME v5.6.0.1, database version 2016-11 in compliance with ISO14044.

The use phase is the life cycle phase which has the greatest impact on the majority of environmental indicators (based on compulsory indicators).

SCHN-00320-V01.01-EN - PEP ECOPASSPORT® - SHUTTER CONTROL RELAY SWITCH WITH BLE CONNECTIVITY

Please note that the values given above are only valid within the context specified and cannot be used directly to draw up the environmental assessment of an installation.

Registration number :	SCHN-00320-V01.01-EN	Drafting rules	PCR-ed3-EN-2015 04 02				
Verifier accreditation N°	VH08	Supplemented by	PSR-0005-ed2-EN-2016 03 29				
Date of issue	05/2018	Information and reference documents	www.pep-ecopassport.org				
		Validity period	5 years				
Independent verification of the declaration and data, in compliance with ISO 14025 : 2010							
Internal External X							
The PCR review was conducted by a panel of experts chaired by Philippe Osset (SOLINNEN)							
PEP are compliant with XP C08-100-1 :2014							
The elements of the present PEP cannot be compared with elements from another program							
Document in compliance with ISO 14025 : 2010 « Environmental labels and declarations. Type III environmental declarations »							

Country Customer Care Center http://www.schneider-electric.com/contact

35, rue Joseph Monier

CS 30323

F- 92506 Rueil Malmaison Cedex RCS Nanterre 954 503 439 Capital social 896 313 776 €

www.schneider-electric.com

Published by Schneider Electric

SCHN-00320-V01.01-EN

© 2017 - Schneider Electric – All rights reserved

05/2018