
Product Environmental Profile

THALASSA PLM



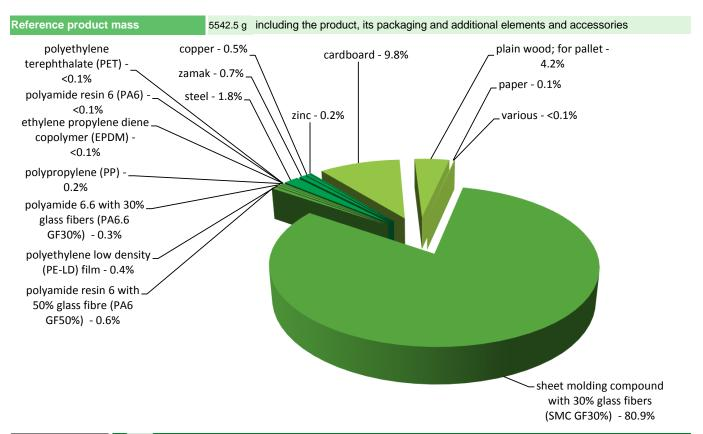




General information

Representative product	THALASSA PLM -NSYPLM43
Description of the product	The main purpose of the product is to integrate and to allow the fixing of electric or electronical devices as power current, switches, transformers, fuses or similar. This product consists of: Monobloc Wall-Mounting enclosures with full door and closure through 2, 3 or 4 points and some references may contain plates insulating and metal full plates.
Functional unit	The main function of the wall-mounting enclosure product is to protect persons against direct contact with live parts and allow grouping monitoring, control and protection of electronic or mechanical device from weather condition in a single enclosure or a cabinet having the dimensions 430mm x 330Lmm x 200mm during 20 years, while protecting against mechanical impacts (IK10) and the penetration of solid objects and liquids (IP66) in accordance with IEC60529 standards.

Constituent materials



Substance assessment

Products of this range are designed in conformity with the requirements of the RoHS directive (European Directive 2011/65/EU of 8 June 2011) and do not contain, or only contain in the authorised proportions, lead, mercury, cadmium, hexavalent chromium or flame retardants (polybrominated biphenyls - PBB, polybrominated diphenyl ethers - PBDE) as mentioned in the Directive

As the products of the range are designed in accordance with the RoHS Directive (European Directive 2002/95/EC of 27 January 2003), they can be incorporated without any restriction in an assembly or an installation subject to this Directive.

Details of ROHS and REACH substances information are available on the Schneider-Electric Green Premium website http://www2.schneider-electric.com/sites/corporate/en/products-services/green-premium/green-premium.page

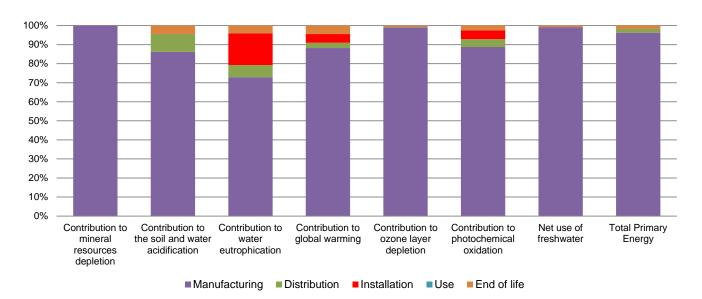
Additional environmental information

	The THALASSA PLM presents the following relevent environmental aspects						
Manufacturing	Manufactured at a Schneider Electric production site ISO14001 certified						
	Weight and volume of the packaging optimized, based on the European Union's packaging directive						
Distribution	Packaging weight is 801 g, consisting of Cardboard (67.55%), Wood (Plain, for pallet) (29.02%), PE (Low density, LDPE, Film) (2.44%) % Paper (0.99%).						
	Packaging recycled materials is 10% of total packaging mass.						
	Product distribution optimised by setting up local distribution centres						
Installation	The product does not require special installation procedure and requires little to no energy to install. The disposal of the packaging materials are accounted for during the installation phase (including transport to disposal).						
Use	The product does not require special maintenance operations.						
	End of life optimized to decrease the amount of waste and allow recovery of the product components and materials						
End of life	No special end-of-life treatment required. According to countries' practices this product can enter the usual end-of-life treatment process.						
	Based on "ECO'DEEE recyclability and recoverability calculation method" Recyclability potential: 3% (version V1, 20 Sep. 2008 presented to the French Agency for Environment and Energy Management: ADEME).						

Environmental impacts

Reference life time	20 years						
Product category	Enclosures						
Installation elements	No special components needed						
Use scenario	This product does not have any energy consumption						
Geographical representativeness	Europe						
Technological representativeness	The main purpose of the product is to integrate and to allow the fixing of electric or electronical devices as power current, switches, transformers, fuses or similar. This product consists of: Monobloc Wall-Mounting enclosures with full door and closure through 2, 3 or 4 points and some references may contain plates insulating and metal full plates.						
	Manufacturing	Installation	Use	End of life			
Energy model used	Energy model used: Molins, Spain.	0	0	0			

Compulsory indicators		THALASSA	PLM - NSYPLM43				
Impact indicators	Unit	Total	Manufacturing	Distribution	Installation	Use	End of Life
Contribution to mineral resources depletion	kg Sb eq	1.85E-04	1.85E-04	2.86E-08	0*	0*	0*
Contribution to the soil and water acidification	kg SO ₂ eq	3.49E-02	3.00E-02	3.27E-03	5.12E-05	0*	1.50E-03
Contribution to water eutrophication	kg PO ₄ ³⁻ eq	1.18E-02	8.62E-03	7.52E-04	1.96E-03	0*	4.92E-04
Contribution to global warming	kg CO ₂ eq	2.53E+01	2.23E+01	7.15E-01	1.15E+00	0*	1.13E+00
Contribution to ozone layer depletion	kg CFC11 eq	4.45E-06	4.42E-06	1.45E-09	0*	0*	3.66E-08
Contribution to photochemical oxidation	kg C₂H₄ eq	5.67E-03	5.03E-03	2.33E-04	2.56E-04	0*	1.50E-04
Resources use	Unit	Total	Manufacturing	Distribution	Installation	Use	End of Life
Net use of freshwater	m3	1.23E-01	1.22E-01	6.40E-05	1.88E-04	0*	7.81E-04
Total Primary Energy	MJ	4.85E+02	4.67E+02	1.01E+01	2.76E-01	0*	7.78E+00



Optional indicators		THALASSA PLM - NSYPLM43					
Impact indicators	Unit	Total	Manufacturing	Distribution	Installation	Use	End of Life
Contribution to fossil resources depletion	MJ	3.78E+02	3.61E+02	1.00E+01	4.10E-01	0*	6.41E+00
Contribution to air pollution	m³	3.40E+03	3.31E+03	3.04E+01	1.02E+01	0*	5.21E+01
Contribution to water pollution	m³	1.51E+03	1.28E+03	1.18E+02	4.54E+01	0*	7.07E+01
Resources use	Unit	Total	Manufacturing	Distribution	Installation	Use	End of Life
Use of secondary material	kg	4.56E-01	4.56E-01	0*	0*	0*	0*
Total use of renewable primary energy resources	MJ	1.00E+01	1.00E+01	1.35E-02	0*	0*	7.66E-03
Total use of non-renewable primary energy resources	MJ	4.75E+02	4.57E+02	1.01E+01	3.26E-01	0*	7.77E+00
Use of renewable primary energy excluding renewable primary energy used as raw material	MJ	4.86E+00	4.89E+00	1.35E-02	0*	0*	7.66E-03
Use of renewable primary energy resources used as raw material	MJ	5.16E+00	5.16E+00	0*	0*	0*	0*
Use of non renewable primary energy excluding non renewable primary energy used as raw material	MJ	4.17E+02	3.98E+02	1.01E+01	3.26E-01	0*	7.77E+00
Use of non renewable primary energy resources used as raw material	MJ	5.84E+01	5.84E+01	0*	0*	0*	0*
Use of non renewable secondary fuels	MJ	0.00E+00	0*	0*	0*	0*	0*
Use of renewable secondary fuels	MJ	0.00E+00	0*	0*	0*	0*	0*
Waste categories	Unit	Total	Manufacturing	Distribution	Installation	Use	End of Life
Hazardous waste disposed	kg	2.63E+01	1.70E+01	0*	0*	0*	9.25E+00
Non hazardous waste disposed	kg	4.41E+00	3.64E+00	2.54E-02	7.26E-01	0*	2.13E-02
Radioactive waste disposed	kg	2.30E-03	2.29E-03	1.81E-05	0*	0*	3.47E-05
Other environmental information	Unit	Total	Manufacturing	Distribution	Installation	Use	End of Life
Materials for recycling	kg	1.89E-01	2.63E-02	0*	0*	0*	1.63E-01
Components for reuse	kg	0.00E+00	0*	0*	0*	0*	0*
Materials for energy recovery	kg	5.10E-01	2.65E-01	0*	1.95E-02	0*	2.25E-01
Exported Energy	MJ	2.11E-01	0*	0*	2.11E-01	0*	0*

^{*} represents less than 0.01% of the total life cycle of the reference flow

Life cycle assessment performed with EIME version EIME v5.5, database version 2015-04.

SCHN-00099-V01.01-EN - PEP ECOPASSPORT® - THALASSA PLM

The manufacturing phase is the life cycle phase which has the greatest impact on the majority of environmental indicators (based on compulsory indicators).

Please note that the values given above are only valid within the context specified and cannot be used directly to draw up the environmental assessment of an installation.

Registration N°SCHN-00099-V01.01-ENDrafting rulesPCR-ed3-EN-2015 04 02Verifier accreditation N°VH25Supplemented byPSR-0005-ed2-EN-2016 03 29Date of issue10/2016Information and reference documents
Validity periodwww.pep-ecopassport.org

Independent verification of the declaration and data, in compliance with ISO 14025: 2010

Internal External X

The PCR review was conducted by a panel of experts chaired by Philippe Osset (SOLINNEN).

The elements of the present PEP cannot be compared with elements from another program.

Document in compliance with ISO 14025 : 2010 « Environmental labels and declarations. Type III environmental declarations »

Environmental data in alignment with EN 15804 : 2012 + A1 : 2013



Schneider Electric Industries SAS

Country Customer Care Center

http://www2.schneider-electric.com/sites/corporate/en/support/operations/local-operations/local-operations.page

35, rue Joseph Monier

CS 30323

F- 92506 Rueil Malmaison Cedex RCS Nanterre 954 503 439 Capital social 896 313 776 €

www.schneider-electric.com

Published by Schneider Electric

SCHN-00099-V01.01-EN

© 2015 - Schneider Electric - All rights reserved

10/2016