
# **Product Environmental Profile**

#### **ACTI 9 COMB BUSBAR**





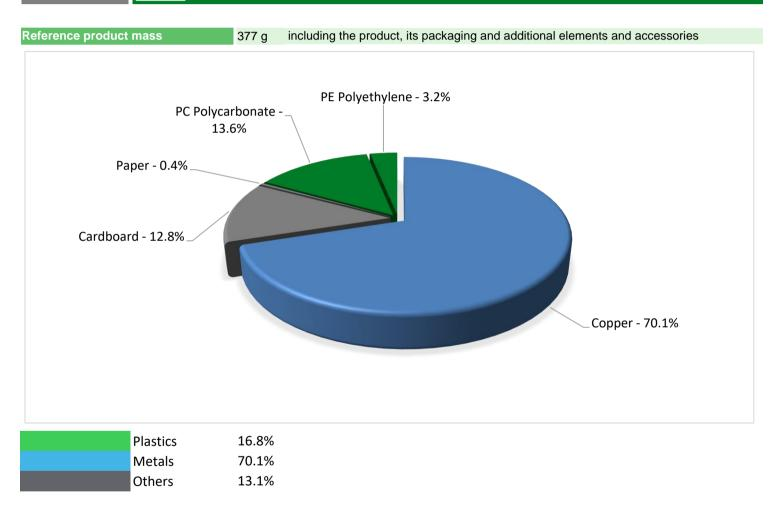




## General information

Representative product	ACTI 9 COMB BUSBAR - A9XPH324
Description of the product	3 phases comb busbar is used to deliver power to MCB which are on the same row of the distribution board.
Functional unit	Technical parameters of A9 Comb busbar with connectors:  Operating current at 40°C(le):100A  Short circuit current(lsc):Compatible with the breaking capacity of Schneider Electric circuit breakers  Rated insulation voltage(Ui):500V AC  Operating voltage(Ue):415V AC  In accordance with:IEC 60947-7-1, IEC 61439-2

#### Constituent materials



### Substance assessment

Products of this range are designed in conformity with the requirements of the RoHS directive (European Directive 2011/65/EU of 2 January 2013, amended in March 2015, 2015/863/EU and in November 2017, 2017/2102/EU) and do not contain, or only contain in the authorised proportions, lead, mercury, cadmium, hexavalent chromium or flame retardants (polybrominated biphenyls - PBB, polybrominated diphenyl ethers – PBDE), Bis (2-ethylhexyl)phthalate - DEHP, Benzyl butyl phthalate – BBP, Dibutyl phthalate - DBP, Diisobutyl phthalate - DIBP) as mentioned in the Directive.

Details of ROHS and REACH substances information are available on the Schneider-Electric Green Premium website <a href="http://www2.schneider-electric.com/sites/corporate/en/products-services/green-premium/green-premium.page">http://www2.schneider-electric.com/sites/corporate/en/products-services/green-premium/green-premium.page</a>

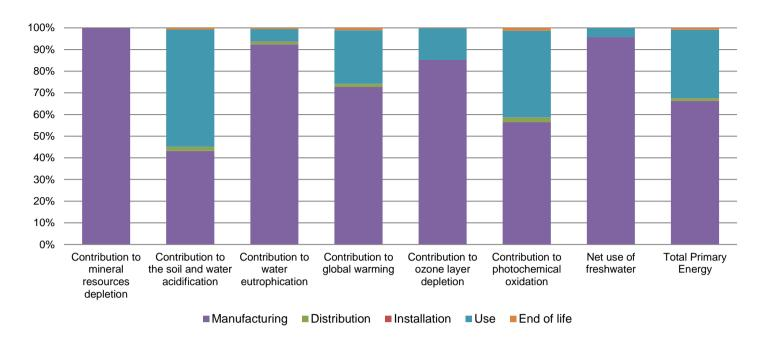


	The ACTI 9 COMB BUSBAR pres	ents the following relevent environmental aspects				
Manufacturing	Manufactured at a Schneider Electric production site ISO14001 certified					
Distribution	Weight and volume of the packaging optimized, based on the European Union's packaging directive					
Distribution	Packaging weight is 63.9 g, consisting of cardboard (78.87%), plastic (19.72%), paper(1.41%)					
Installation	The product does not require special installation procedure and requires little to no energy to install. The disposal of the packaging materials are accounted for during the installation phase (including transport to disposal).					
Use	The product does not require special maintenance operations.					
End of life	End of life optimized to decrease the amount of waste and allow recovery of the product components and materials					
	No special end-of-life treatment required. According to countries' practices this product can enter the usual end-of-life treatment process.					
	Recyclability potential: 71%	Based on "ECO'DEEE recyclability and recoverability calculation method" (version V1, 20 Sep. 2008 presented to the French Agency for Environment and Energy Management: ADEME).				

# **Environmental impacts**

Reference life time	20 years					
Product category	Other equipments - Passive product - continuous operation					
Installation elements	The disposal of the packaging materials are accounted for during the installation phase (including transport o disposal).					
Use scenario		ad rate / rated current (In): 30 % of 100A ercentage of utilization time: 100%				
Geographical representativeness	France					
Technological representativeness	3 phases comb busbar is used to deliver power to MCB which are on the same row of the distribution board.					
Energy model used	Manufacturing	Installation	Use	End of life		
	Energy model used: Germany	Electricity grid mix; AC; consumption mix, at consumer; 230V; FR	Electricity grid mix; AC; consumption mix, at consumer; 230V; FR	Electricity grid mix; AC; consumption mix, at consumer; 230V; FR		

Compulsory indicators	ACTI 9 COMB BUSBAR - A9XPH324						
Impact indicators	Unit	Total	Manufacturing	Distribution	Installation	Use	End of Life
Contribution to mineral resources depletion	kg Sb eq	3.43E-04	3.43E-04	0*	0*	4.03E-08	0*
Contribution to the soil and water acidification	$kg SO_2 eq$	1.24E-02	5.34E-03	2.22E-04	1.65E-05	6.69E-03	9.62E-05
Contribution to water eutrophication	kg PO <sub>4</sub> <sup>3-</sup> eq	4.38E-03	4.04E-03	5.12E-05	7.64E-06	2.51E-04	2.43E-05
Contribution to global warming	kg CO <sub>2</sub> eq	3.57E+00	2.60E+00	4.86E-02	4.03E-03	8.84E-01	3.87E-02
Contribution to ozone layer depletion	kg CFC11 eq	1.46E-06	1.24E-06	0*	0*	2.15E-07	2.10E-09
Contribution to photochemical oxidation	kg C <sub>2</sub> H <sub>4</sub> eq	7.89E-04	4.46E-04	1.58E-05	1.24E-06	3.16E-04	1.02E-05
Resources use	Unit	Total	Manufacturing	Distribution	Installation	Use	End of Life
Net use of freshwater	m3	5.49E-02	5.26E-02	0*	0*	2.31E-03	4.03E-05
Total Primary Energy	MJ	5.67E+01	3.76E+01	6.88E-01	5.05E-02	1.79E+01	4.78E-01



Optional indicators		ACTI 9 COM	B BUSBAR - A9X	PH324			
Impact indicators	Unit	Total	Manufacturing	Distribution	Installation	Use	End of Life
Contribution to fossil resources depletion	MJ	4.20E+01	3.17E+01	6.83E-01	4.90E-02	9.11E+00	3.84E-01
Contribution to air pollution	m³	1.44E+03	1.40E+03	2.07E+00	2.45E-01	3.79E+01	3.40E+00
Contribution to water pollution	m³	4.38E+02	3.89E+02	8.00E+00	5.72E-01	3.71E+01	3.82E+00
Resources use	Unit	Total	Manufacturing	Distribution	Installation	Use	End of Life
Use of secondary material	kg	1.06E-01	1.06E-01	0*	0*	0*	0*
Total use of renewable primary energy resources	MJ	2.61E+00	1.32E+00	9.17E-04	3.53E-04	1.28E+00	5.33E-04
Total use of non-renewable primary energy resources	MJ	5.41E+01	3.63E+01	6.87E-01	5.02E-02	1.66E+01	4.77E-01
Use of renewable primary energy excluding renewable primary energy used as raw material	MJ	2.43E+00	1.15E+00	9.17E-04	3.53E-04	1.28E+00	5.33E-04
Use of renewable primary energy resources used as raw material	MJ	1.73E-01	1.73E-01	0*	0*	0*	0*
Use of non renewable primary energy excluding non renewable primary energy used as raw material	MJ	5.23E+01	3.44E+01	6.87E-01	5.02E-02	1.66E+01	4.77E-01
Use of non renewable primary energy resources used as raw material	MJ	1.87E+00	1.87E+00	0*	0*	0*	0*
Use of non renewable secondary fuels	MJ	0.00E+00	0*	0*	0*	0*	0*
Use of renewable secondary fuels	MJ	0.00E+00	0*	0*	0*	0*	0*
Waste categories	Unit	Total	Manufacturing	Distribution	Installation	Use	End of Life
Hazardous waste disposed	kg	3.21E+01	3.16E+01	0*	0*	0*	4.23E-01
Non hazardous waste disposed	kg	4.23E+00	9.10E-01	1.73E-03	1.03E-02	3.31E+00	1.47E-03
Radioactive waste disposed	kg	3.35E-03	6.49E-04	1.23E-06	4.20E-07	2.70E-03	2.29E-06
Other environmental information	Unit	Total	Manufacturing	Distribution	Installation	Use	End of Life
Materials for recycling	kg	3.26E-01	3.80E-02	0*	5.47E-02	0*	2.33E-01
Components for reuse	kg	0.00E+00	0*	0*	0*	0*	0*
Materials for energy recovery	kg	2.66E-03	0*	0*	0*	0*	2.66E-03
Exported Energy	MJ	1.63E-04	1.53E-05	0*	1.47E-04	0*	0*

<sup>\*</sup> represents less than 0.01% of the total life cycle of the reference flow

Life cycle assessment performed with EIME version EIME v5.8.1, database version 2016-11 in compliance with ISO14044.

The manufacturing phase is the life cycle phase which has the greatest impact on the majority of environmental indicators (based on compulsory indicators).

#### SCHN-00571-V01.01-EN - PEP ECOPASSPORT® - ACTI 9 COMB BUSBAR

Please note that the values given above are only valid within the context specified and cannot be used directly to draw up the environmental assessment of an installation.

Registration number: SCHN-00571-V01.01-EN Drafting rules PCR-ed3-EN-2015 04 02

Verifier accreditation N° VH39 Supplemented by PSR-0005-ed2-EN-2016 03 29

Date of issue 06/2020 Information and reference documents www.pep-ecopassport.org

Validity period 5 years

Independent verification of the declaration and data, in compliance with ISO 14025: 2010

Internal External X

The PCR review was conducted by a panel of experts chaired by Philippe Osset (SOLINNEN)

PEP are compliant with XP C08-100-1:2016

The elements of the present PEP cannot be compared with elements from another program.

Document in compliance with ISO 14025 : 2010 « Environmental labels and declarations. Type III environmental

declarations »



Schneider Electric Industries SAS

Country Customer Care Center http://www.schneider-electric.com/contact

35, rue Joseph Monier

CS 30323

F- 92506 Rueil Malmaison Cedex

RCS Nanterre 954 503 439 Capital social 896 313 776 €

www.schneider-electric.com

Published by Schneider Electric

SCHN-00571-V01.01-EN

© 2019 - Schneider Electric - All rights reserved

06/2020