

Product Environmental Profile

Multiplus cabling system









Product Environmental Profile - PEP

Product Overview _

The main function of the Multiplus cabling system range is to provide a VDI cabling solution dedicated to the building technical area.

This range consists of a range of 19" panel and accessories to manage Structured Cabling System.

The representative product used for the analysis is the 24 ports RJ45 patch panel PN: VDI 9910F.

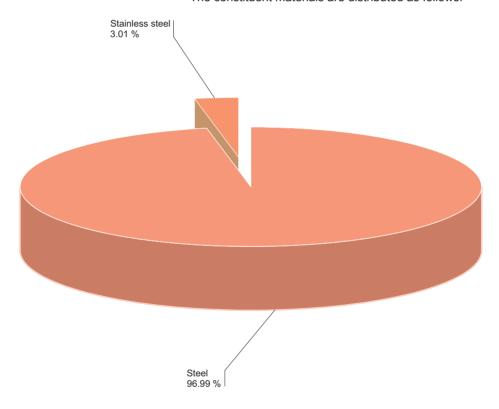
The environmental impacts of this referenced product are representative of the impacts of the other products of the range which are developed with the same technology.

The environmental analysis was performed in conformity with ISO 14040 "Environmental management: Life cycle assessment – Principle and framework".

This analysis takes the stages in the life cycle of the product into account.

Constituent materials.

The mass of the Multiplus cabling system range spreads out between 850 and 1850 g packing excluded. It is 945 g for the VDI 9910F The constituent materials are distributed as follows:



Substance assessment

Products of this range are designed in conformity with the requirements of the RoHS directive (European Directive 2002/95/EC of 27 January 2003) and do not contain, or in the authorised proportions, lead, mercury, cadmium, chromium hexavalent, flame retardant (polybromobiphenyles PBB, polybromodiphenylthers PBDE) as mentioned in the Directive.

Manufacturing.

The Multiplus cabling system range is manufactured at a production site which complies with the regulations governing industrial sites.

Distribution.

The weight and volume of the packaging have been reduced, in compliance with the European Union's packaging directive.

The Multiplus data patch panel VDI 9910F packaging weight is 99.39 g. It consists of Cardboard 99 g, Paper 0.39 g.

The product distribution flows have been optimised by setting up local distribution centres close to the market areas.

Product Environmental Profile - PEP

Utilization ____

The products of the Multiplus cabling system range do not generate environmental pollution requiring special precautionary measures (noise, emissions, and so on).

The dissipated power depends on the conditions under which the product is implemented and used.

This dissipated power is 0 W for the Multiplus cabling system range. For an utilisation rate of 100 %, it is 0 W for the referenced VDI 9910F.

End of life _____

At end of life, the products in the Multiplus cabling system range can either be dismantled or grinded to facilitate the recovery of the various constituent materials.

The proportion of recyclable material is higher than 95 %.

This percentage includes the following materials: Steel, Stainless steel. The end of life details appear on the product end-of-life recovery sheet.

Environmental impacts.

The EIME (Environmental Impact and Management Explorer) software, version 4.0, and its database, version V10 were used for the life cycle assessment (LCA).

The assumed service life of the product is 50 years with a utilisation rate of the installation of 100% and the electrical power model used is OFF (ON, OFF, Stand by).

The scope of the analysis was limited to a VDI 9910F.

The environmental impacts were analysed for the Manufacturing (M) phases, including the processing of raw materials, and for the Distribution (D) and Utilisation (U) phases.

Presentation of the environmental impacts:

Environmental indicators	Short	Unit	Multiplus cabling system range (1,000 units)			
			S = M + D + U	M	D	U
Raw material depletion	RMD	Y-1	9.46E ⁻¹⁷	8.58E ⁻¹⁷	8.79E ⁻¹⁸	0
Energy depletion	ED	MJ	37.639	31.183	6.455	0
Water Depletion	WD	dm ³	23.747	22.723	1.024	0
Global warming	GW	g≈CO ₂	3162.4	2794.5	367.89	0
Ozone depletion	OD	g≈CFC-11	0.000393	0.000123	0.00027	0
Photochemical ozone creation	POC	g≈C ₂ H ₄	0.54086	0.21374	0.32712	0
Air Acidification	AA	g≈H⁺	0.28794	0.21477	0.073169	0
Hazardous waste production	HWP	kg	0.40671	0.4066	0.00011	0

The life cycle analysis shows that the Manufacturing phase is the life cycle phase which has the greatest impact on the majority of environmental indicators. The environmental parameters of this phase have been optimized at the design stage.

The environmental impacts variability between the upper part and the lower part of the range is less than 5 %.

The values indicated in the table above are to be doubled when considering the VDI 96760 and VDI 96660 references (Fibre Optic panels).



Product Environmental Profile - PEP

System approach.

As the product of the range are designed in accordance with the RoHS Directive (European Directive 2002/95/EC of 27 January 2003), they can be incorporated without any restriction within an assembly or an installation submitted to this Directive.

N.B.: please note that the environmental impacts of the product depend on the use and installation conditions of the product.

Impacts values given above are only valid within the context specified and cannot be directly used to draw up the environmental assessment of the installation.

Glossary _

Raw Material Depletion (RMD)

This indicator quantifies the consumption of raw materials during the life cycle of the product. It is expressed as the fraction of natural resources that disappear each year, with respect to all the annual reserves of the material.

Energy Depletion (ED)

This indicator gives the quantity of energy consumed, whether it be from fossil, hydroelectric, nuclear or other sources.

This indicator takes into account the energy from the material produced during combustion. It is expressed in MJ.

Water Depletion (WD)

This indicator calculates the volume of water consumed, including drinking water and water from industrial sources. It is expressed in dm³.

Global Warming (GW)

The global warming of the planet is the result of the increase in the greenhouse effect due to the sunlight reflected by the earth's surface being absorbed by certain gases known as "greenhouse-effect" gases. The effect is quantified in gram equivalent of CO_a.

Ozone Depletion (OD)

This indicator defines the contribution to the phenomenon of the disappearance of the stratospheric ozone layer due to the emission of certain specific gases. The effect is expressed in gram equivalent of CFC-11.

Photochemical Ozone Creation (POC)

This indicator quantifies the contribution to the "smog" phenomenon (the photochemical oxidation of certain gases which generates ozone) and is expressed in gram equivalent of ethylene (C₂H₄).

Air Acidification (AA)

The acid substances present in the atmosphere are carried by rain. A high level of acidity in the rain can cause damage to forests. The contribution of acidification is calculated using the acidification potentials of the substances concerned and is expressed in mode equivalent of H+.

Hazardous Waste Production (HWP)

This indicator calculates the quantity of specially treated waste created during all the life cycle phases (manufacturing, distribution and utilization). For example, special industrial waste in the manufacturing phase, waste associated with the production of electrical power, etc. It is expressed in kg.

Registration No.: SCHN-2011-165-VO | Programme information: www.pep-ecopassport.org

PEP in compliance with PEPecopassport according to PEP-AP0011 rules

ACV rules are available from PEP editor on request

Schneider Electric Industries SAS 35, rue Joseph Monier

F - 92506 Rueil Malmaison Cedex

RCS Nanterre 954 503 439 Capital social 896 313 776 € www.schneider-electric.com

CS30323



We are committed to safeguarding our planet by "Combining innovation and continuous improvement to meet the new environmental challenges".

Published by: Schneider Electric