DATA SHEET

Valid from: 17.09.2018

11265200

$\mathrm{EPIC}^{\mathrm{@}}$ H-D 40 SCM / H-D 40 BCM machined



Description

- H-D inserts for stamped and machined crimp contacts
- Inserts of the connector series H-D are designed for applications in which a high number of contacts are required.



General Characteristics

Series H-D 40

Version Male/Female(Article 11266200)

Number of Contacts 40+ PE

Termination Methods Crimp termination: 0.14 - 2.5 mm²

Temperature Range -40°C to +100°C, short-term up to +125°C

Mechanical Characteristics

Cycle of mechanical operation 100

Electrical Characteristics

Rated Voltage, IEC 250 V
Rated Voltage, UL 250 V
Rated Impulse Voltage 2.5 kV
Rated Current, IEC 10 A
Rated Current, UL 10 A
Contact Resistance < 2 mOhm
Degree of Soiling 3

Materials and Surfaces

Contacts Copper alloy, hard silver/gold-plated

Insulating Body PBT Flammability Class according to UL 94 V0

Approvals

UL-Approval, E-File-Number E75770

Standard

Safety Standard IEC 61984, UL 1977

Creator: MANA2/PDP	Document: DB11265200EN	Page 1 of 2
Released: IVSE1/PDP	Version: 01	

11265200

DATA SHEET

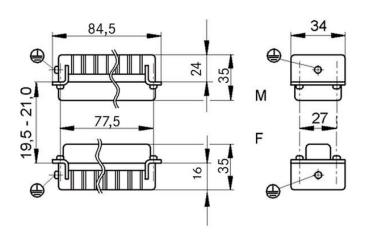
Valid from: 17.09.2018


 $\mathsf{EPIC}^{^{\circledR}}\,\mathsf{H-D}\,\mathsf{40}\,\mathsf{SCM}\,/\,\mathsf{H-D}\,\mathsf{40}\,\mathsf{BCM}\,\mathsf{machined}$




Technical Drawings















Industrial machinery and plant engineering



Space requirement

Application range

Plant engineering Light & sound technology

Remark

Photographs are not to scale and do not represent detailed images of the respective products.

Creator: MANA2/PDP	Document: DB11265200EN	Page 2 of 2
Released: IVSE1/PDP	Version: 01	