2172255

DATA SHEET

Valid from: 08.12.2020

IE-6-M12XF-S-(L*)-P-4-26-FD-OE



Description

- Ethernet patchcords Cat.6, shielded
- For industrial ethernet and cable chain
- Straight M12-jack on free conductor end



General characteristics

Connection method, connector

Number of pins

Ambient temperature -30°C to +80°C (-22°F to 176°F) (fixed installation)

-30°C to +70°C (-22°F to 158°F) (flexible installation)

IP 65, IP 67 (M12 -plugged and locked)

shielded

1.0 Nm (M12-connector)2.0 Nm (M12-flange nut)

M12x1-jack, x-code

Variation

Shielding

Degree of protection

Tightening torque

Article	Description	Length (L*) [m]
2172207	IE-6-M12XF-S-0,5-P-4-26-FD-M12X-S	0.5
2172208	IE-6-M12XF-S-1-P-4-26-FD-M12X-S	1
2172209	IE-6-M12XF-S-2-P-4-26-FD-M12X-S	2
2172210	IE-6-M12XF-S-3-P-4-26-FD-M12X-S	3
2172211	IE-6-M12XF-S-5-P-4-26-FD-M12X-S	5
2172212	IE-6-M12XF-S-7-P-4-26-FD-M12X-S	7
2172213	IE-6-M12XF-S-10-P-4-26-FD-M12X-S	10
2172214	IE-6-M12XF-S-15-P-4-26-FD-M12X-S	15
2172215	IE-6-M12XF-S-20-P-4-26-FD-M12X-S	20

Additional note

Data sheet also valid for variant lengths. Other lengths on request.

Electrical properties

Rated voltage 50 VAC / 60 VDC

Rated current at 40 °C 0.5 A

Pollution degree 3 (M12 -plugged and locked)

Transmission characteristics

Category (ISO) 6

Creator: FELI1/PDP	Document: DB2172255EN	Page 1 of 3
Released: IVSE1/PDP	Version: 00	

2172255

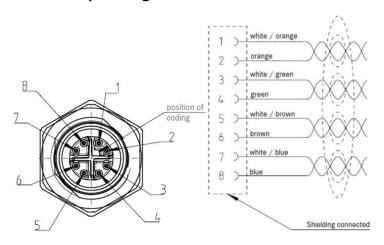
DATA SHEET

Valid from: 08.12.2020

IE-6-M12XF-S-(L*)-P-4-26-FD-OE



Connector pin assignment



Mechanical properties

M12-jack

Inflammability class according to UL 94

Housing, material Contact, material Contact carrier, material Housing, material Handle, material

Nut, material

Line (Lapp article number: 2170488)

Cable construction

Seal outer, material

Seal inner, material

Conductor diameter including isolation

Cable outer diameter Insulation color

Sheath color

Type of pair shielding

Shielding Bending radius

Number of bending cycle Traveling distance Travel speed Acceleration

Outer coating, material Wire insulation, material Flame resistance

Oil resistance

Cable weight

TPU → HB

NBR, FPM/FKM → none

Cu, nickel plated CuNi, gold plated TPU, green Cu, vernickelt TPU, black NBR, black FPM/FKM, red Cu, vernickelt

4x2x AWG 26 / 19

0.98 mm 7.8 mm

white/blue, blue, white/orange, orange, white/green, green, white/brown, brown

green, similar RAL 6018 Alufoil (overlapped)

Braid made of tinned copper wires

4 x cable outer diameter (fixed installation) 7.5 x cable outer diameter (flexible installation)

1.000.000 10 m 4 m/s 4 m/s² 63 kg/km PUR PP

acc. IEC 60332-1-2

acc. CSA FT1 und NEC VW-1

acc. CSA 22.2, 4 days/100 °C (212 °F)

Creator: FELI1/PDP Document: DB2172255EN Page 2 of 3

Version: 00

2172255

DATA SHEET

Valid from: 08.12.2020

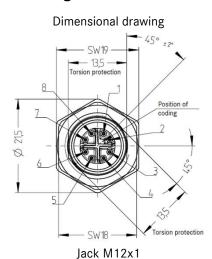
IE-6-M12XF-S-(L*)-P-4-26-FD-OE



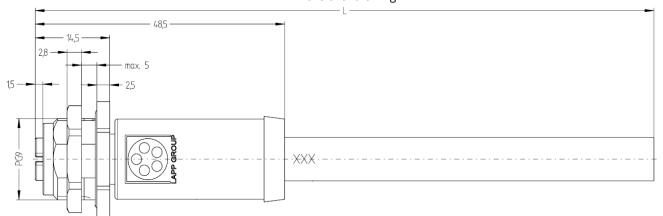
Standards / Approvals

Product standard, M12-connector Generic cabling for customer premises – General requirements IEC 61076-2-109 ISO/IEC 11801

Technical drawing

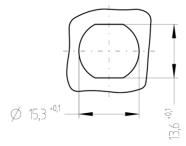


Dimensional drawing



Complete Patchcord

Dimensional drawing



Tin cut-out for torsional protection

Application range

Automation, industrial machinery and plant engineering

Note

Photographs are not true to scale and do not represent detailed images of the respective products.

Creator: FELI1/PDP	Document: DB2172255EN	Page 3 of 3
Released: IVSE1/PDP	Version: 00	