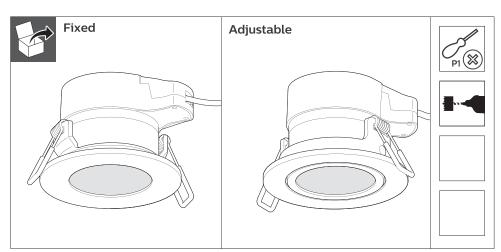
PHILIPS

ClearAccent

RS060B - RS061B






© 2021 Signify Holding **Signify**



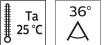








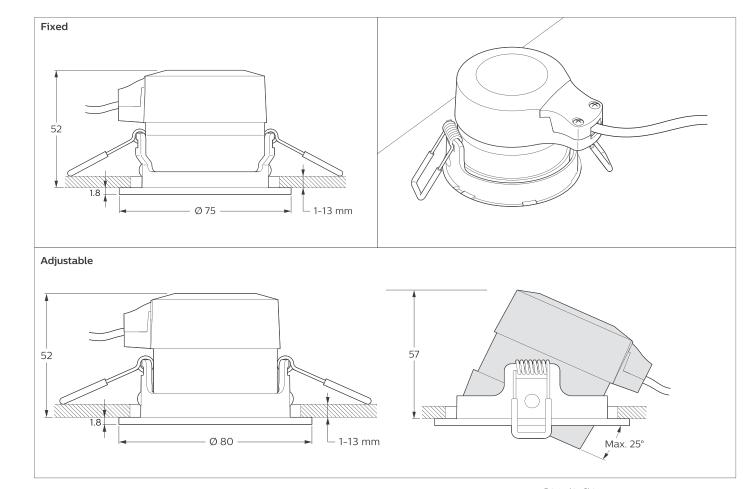




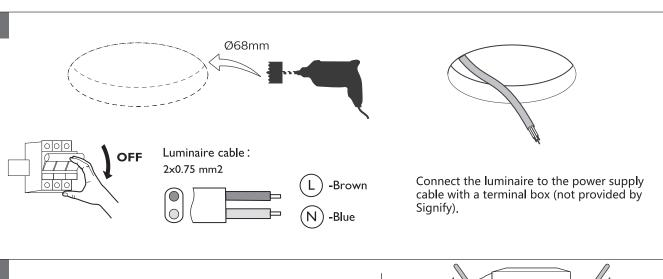


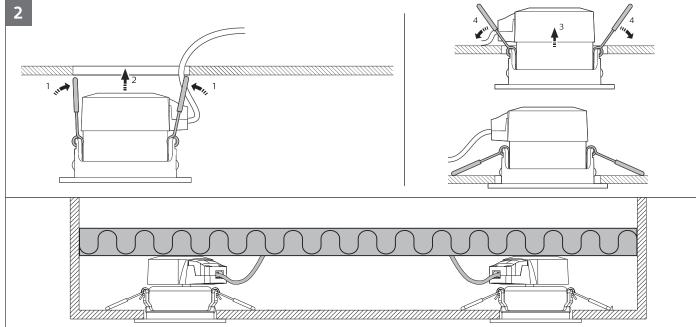


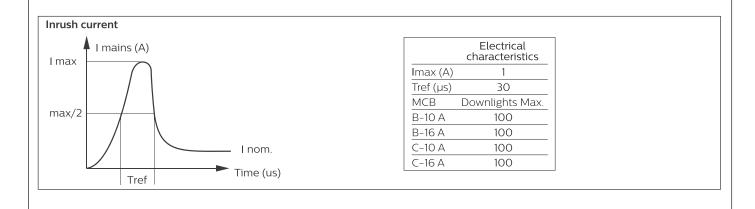
Model Name	Product Description	Lum. Power	Total Lumen	Beam Angle	ССТ	CRI	Ø mm	Vol./Freq.	Dimmable	kg
9290026696	RS060B G2 LDNR LED5-36/827 PSR II WH	6W	500	36°	2700K		68mm	220-240V ~, 50/60Hz	Yes	0.1
9290026697	RS060B G2 LDNR LED5-36/830 PSR II WH		500		3000K					0.1
9290026698	RS060B G2 LDNR LED5-36/840 PSR II WH		550		4000K	80				0.1
9290026699	RSO61B G2 LDNR LED5-36/827 PSR II WH		500		2700K					0.11
9290026700	RSO61B G2 LDNR LED5-36/830 PSR II WH		500		3000K					0.11
9290026701	RSO61B G2 LDNR LED5-36/840 PSR II WH		550		4000K					0.11



Data subject to change without notice
Keep for future reference: www.philips.com/lighting









- Please read this manual carefully before using the product.

- For indoor use only.
 Do not switch on before complete installation.
 The luminaire shall be installed by a qualified electrician and wired in accordance with the latest IEE electrical regulations or the
- national requirements.

 4. The external flexible cable or cord of this luminaire cannot be replaced; if the cord is damaged, the luminaire shall be destroyed.
- 5. The luminaire is complied with IEC 60598. 6. Luminaire must not be used or stored in corrosive environment where hazardous materials such as Sulphur, Chlorine, phthalates, etc,
- are present.

 7. Non-replaceable light source: The light source of this luminaire is not replaceable; when the light source reaches its end of life the whole luminaire shall be replaced.
- 8. This product contains a light source of energy efficiency class F.

