
Photo



Descriptions

V Blocking Filter with antiviral effect inhibits 99% of adhered virus, and other harmful substances, such as bacteria, mold and allergen.

Two-layered filter with non-woven fabric and electrostatic filter can effectively capture and remove small particles from the air in your room.

Applicable Models

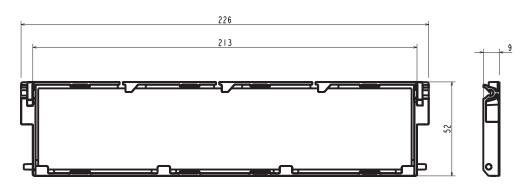
- MSZ-AP15VG
- MSZ-AP20VG
- * Not available for MSZ-AP15/20VG-E1/-E2, VGK-E1

Specifications

	Filter: Polyester, rayon, actylic resin Frame: Polypropylen
Color (Filter)	Green

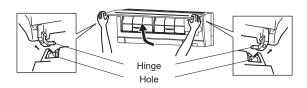
Dimensions

Unit: mm



How to Use / How to Install

Replacement of the air cleaning filter



- 1. Lift the front panel until a "click" is heard.
- 2. Hold the hinges and pull to remove as shown in the illustration above.
 - · Wipe with a soft dry cloth or rinse it with water.
 - · Do not soak it in water for more than two hours.
 - Dry it well in shade.
- 3. Install the front panel by following the removal procedure in reverse. Close the front panel securely and press the positions indicated by the arrows.



Every 3 months:

Remove dirt by a vacuum cleaner.

When dirt cannot be removed by vacuum cleaning:

- Soak the filter and its frame in lukewarm water before rinsing it.
- After washing, dry it well in shade. Install all tabs of the air filter.

Every year:

Replace it with a new air cleaning filter for best performance.

